# RAC18-IP

## **€ € № №**

### **Room Application Controller**

MODEL	DESCRIPTION
RAC18-IP	Room Application Controller with a built-in nano EDGE ENGINE



#### **APPLICATION AND USE**

The RAC18-IP is a multifunctional device providing comfort in a single room or a zone in the building. 18 onboard I/O's with Ethernet and serial port make the controller a versatile system for comfort management, light and blind control, and integration and monitoring. The RAC18-IP controller has a built-in nano EDGE ENGINE – the cutting-edge software that allows for constructing multiple applications and provides a set of libraries and components tailored to create cycle-driven user applications. This solution provides an automatic BACnet exposure and real-time programming.

Maintenance and programming of the device are possible from anywhere in real time with a dedicated, free-of-charge tool. The RAC18-IP ensures an easy replacement process with a system and applications on a removable SD card.

#### **FEATURES**

- Room and zone IP management
- Openness and reliability
- Seamless programming and maintenance
- Built-in nano EDGE ENGINE
- Cycle-driven multithreaded application
- Favorable licensing system
- Reference linking method
- Clear and logical structure

- 150 Data Points
- System and applications on SD card
- 2 fail-safe Ethernet ports with a built-in switch
- Native BACnet IP
- Modbus RTU
- Built-in real-time clock (RTC)
- Support for over 20 types of temperature sensors
- Digital inputs with fast pulse counter
- Triac outputs for thermal actuators

#### **TECHNICAL CHARACTERISTICS**

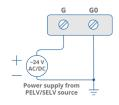
DESCRIPTION		RAC18-IP
Power supply	Voltage	24 V AC/DC ± 20%
Universal inputs	Number of inputs	4
	Voltage input	Voltage measurement: 0-10 V DC Input impedance: 100 kΩ Measurement accuracy: ±0.1% Measurement resolution: 3 mV at 12-bit and 1 mV at 16-bit
	Current input	Current measurement: 0-20 mA Required external resistor: 200 Ω Measurement accuracy: ±1.1% Measurement resolution: 15 μA at 12-bit and 5 μA at 16-bit
	Digital input	Output current ~1 mA

The performances stated in this sheet can be modified without any prior notice.

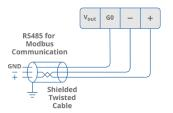


DESCRIPTION		RAC18-IP
Universal inputs	Resistance input	Measurement of resistance: 0-1000 kΩ Measurement resolution for 20 kΩ load: 20 Ω at 12-bit and 1 Ω at 16-bit Measurement resolution for PT1000 and NI1000: 0.1 Ω at 16-bit
		Resistance measurement method: voltage divider
	Temperature input	Measurement with RTDS (Real Time Digital Simulator) attached Accuracy: ±0.1°C The PT1000 and NI1000 sensors use 16-bit resolution
	Measurement resolution	12-bit (default), 16-bit
	Processing time	10 ms/channel at 12-bit 140 ms/channel at 16-bit
Digital inputs	Number of inputs	4
	Туре	Dry contact or fast pulse counter
	Maximum input frequency	100 Hz saved in EEPROM memory
	Number of outputs	3
	Voltage range	0-10 V DC
Analog outputs	Maximum load current	20 mA
	Resolution	12-bit
-	Accuracy	±0.5%
	Number of outputs	5
Digital outputs	Resistive load (AC1)	3 A at 230 V AC or 3 A at 30 V DC
	Inductive load (AC3)	75 VA at 230 V AC or 30 W at 30 V DC
	Number of outputs	2
	Load	0.5 A at 20 V AC up to max. 230 V AC
	Peak load per channel	1.5 A at 20 V AC up to max. 250 V AC (30 s)
Triac outputs	Gate control	Zero crossing turn ON
-	Frequency range	47 to 63 Hz
	Snubber	Snubberless triac
	RS485 Interface	Up to 128 devices
		Half- duplex
	Communication protocol	Modbus RTU
COM1	Ports	RJ45 + screwless connector
	Baud rate	4800-115200
	Power supply for external device	30 V DC
ETH1	Ethernet Interface	2 ports, fail-safe protected
	Baud rate	10/100 Mb/s
USB1	USB 2.0	USB type C
Ingress protection	IP rating	IP 40 for indoor installation
Temperature -	Storage	-40°C to +85°C (-40°F to +185°F)
	Operating	0°C to +50°C (32°F to 122°F)
Humidity	Relative	5 to 95% RH (without condensation)
Screw connectors	Туре	Removable screw terminals
	Maximum cable size	2.5 mm2 (1812 AWG)
	Туре	Removable screwless terminals
Screwless connector	Maximum cable size	1.5 mm2 (2416 AWG)
	Material	Self-extinguishing plastic (PC/ABS)
Housing	Mounting	DIN (DIN EN 50022 norm) 2 screw holders
	Width	123.3 mm/4.85 in
Dimonsions		
Dimensions	Length	136.6 mm/5.38 in

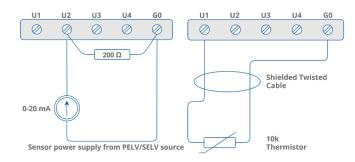
#### **Power Supply**

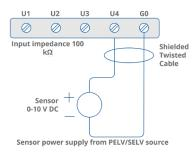


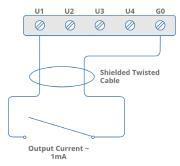
#### Communication



#### **Universal Inputs**

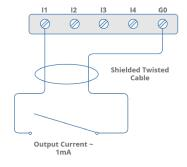


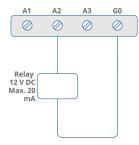


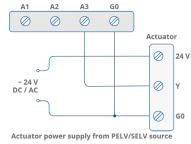


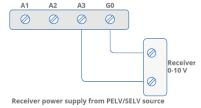
#### **Digital Inputs**

#### Analog Outputs

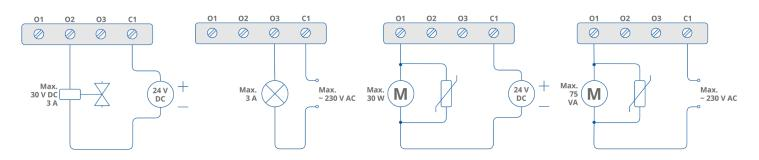




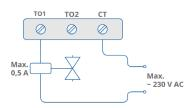




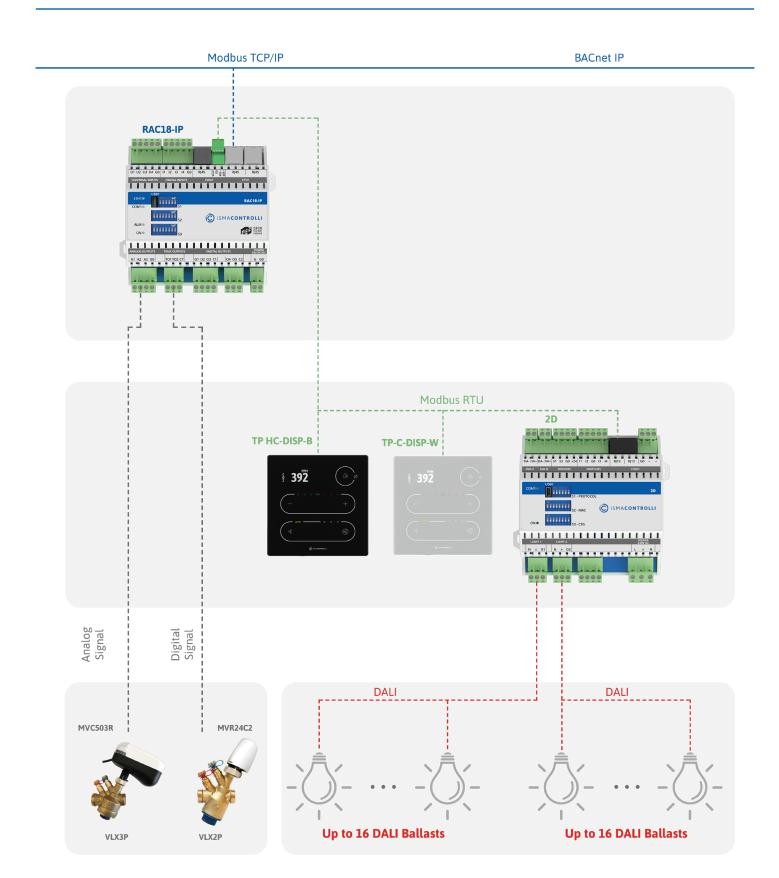
#### **Digital Outputs**

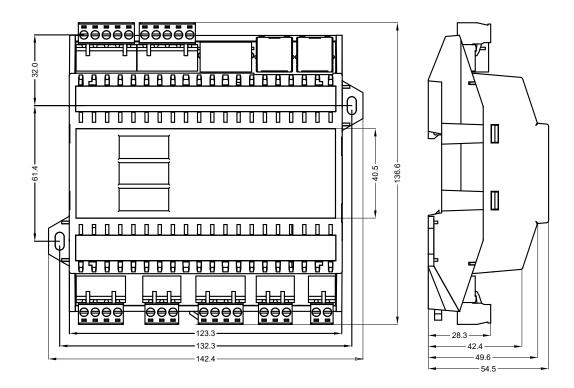


#### **Triac Outputs**









iSMA CONTROLLI S.p.A. - Via Carlo Levi 52, 16010 Sant'Olcese (GE) - Italy | support@ismacontrolli.com

